### DATA SHEET

### **Commercial Loudspeakers**



# MODEL OVO5T

## 5.25-INCH TWO-WAY LOUDSPEAKER



black or white

#### **APPLICATIONS**

DISTRIBUTED

Bars and Restaurants  $\cdot$  Hotels  $\cdot$  Casinos Shopping Malls  $\cdot$  Retail Spaces  $\cdot$  Corridors Building Lobbies  $\cdot$  Health and Fitness Clubs Airports  $\cdot$  Transportation Hubs

#### **DESCRIPTION**

OVO5T is design two-way 70V/100V or low impedance surface mount loudspeaker that can be used for background music and paging purposes in a wide variety of applications. An easily accessible switch on the rear of the enclosure allows selection of 16 ohm or 70V/100V operation.

The OVO5T is an ideal speaker for large projects like company buildings, neighborhood centers, commercial applications, shopping centers and hotels. Thanks to the contemporary design this speaker fits into any space, whatever its décor or interior style.

The rugged ABS enclosure guarantees years of trouble-free operation and is paintable to match any interior. The 5.25" paper cone woofer and 1" silk dome tweeter provide high output and wide dispersion, making it ideal to cover large spaces while maintaining project budgets.

OVO5T can be mounted with the included wall bracket. The spring-lever wiring terminals ensure quick and easy mounting in a wide range of orientations, and the included input cover ensures a clean, finished look once installed.

#### **FEATURES**

- · Contemporary design, small, budget-friendly
- High output and wide coverage pattern are ideal for larger spaces
- Full-range, 2-way design ideal for background music and voice paging
- Integrated pan and down-tilt U-bracket included
- · Included input wiring cover

### TECHNICAL SPECIFICATIONS<sup>1</sup>

| Operating Mode                                    | Passive with selectable low-impedance or 70 V/100 V operation, single amplified with DSP |                      |                   |  |
|---------------------------------------------------|------------------------------------------------------------------------------------------|----------------------|-------------------|--|
| Operating Environment                             | Indoor                                                                                   |                      |                   |  |
| Operating Range (-10 dB) <sup>2</sup>             | 74 Hz to 20 kHz                                                                          |                      |                   |  |
| Nominal Beamwidth (H x V)                         | 130° x 100°                                                                              |                      |                   |  |
| Transducers                                       | LF 1 x 5.25" (133 mm) coated paper cone<br>HF 1 x 1" (25 mm) silk dome tweeter           |                      |                   |  |
| Sensitivity <sup>3</sup>                          |                                                                                          | 86 dB (2.83 V)       | 89 dB (1 W, 16 Ω) |  |
| Nominal Continuous Power<br>Handling <sup>4</sup> | 25 V (40 W, 16 Ω Nominal Impedance)                                                      |                      |                   |  |
| Nominal Maximum SPL <sup>5</sup> (Processed)      | @ 1 m                                                                                    | Continuous<br>102 dB | Peak<br>108 dB    |  |
| Rated Continuous Voltage <sup>6</sup>             | 20.0 V (26 dBV)                                                                          |                      |                   |  |
| Rated Maximum SPL <sup>7</sup> (Processed)        | @ 1 m                                                                                    | Continuous<br>100 dB | Peak<br>112 dB    |  |
| Transformer                                       | <b>70 V:</b> 30 W, 15 W, 7.5 W, 3 W, 1.5 W<br><b>100 V:</b> 30 W, 15 W, 6 W, 3 W         |                      |                   |  |
| Required Accessories                              | 80 Hz, 12 dB / oct. Butterworth high pass filter; DSP preset                             |                      |                   |  |
| Recommended Amplifiers                            | 40 W - 80 W, 8 Ω (18 V - 25 V)                                                           |                      |                   |  |

### **PHYSICAL**

| Input Connection           | Spring-lever terminals with wiring cover            |
|----------------------------|-----------------------------------------------------|
| Controls                   | Wattage / low impedance selector switch             |
| Mounting Provisions        | Pan and tilt U-bracket                              |
| Compliance                 | IEC 62368-1 certified                               |
| Environmental Rating       | IP40 per IEC 60529                                  |
| Dimensions H x W x D       | 256 mm x 167 mm x 189 mm<br>[10.07" x 6.56" x 7.44] |
| Weight (loudspeaker/mount) | 3.08 kg [6.8 lbs]                                   |
| Finish                     | Refer to the Technical Drawings (pages 3-4)         |
| Models (Order by color)    | OVO5T [-BL,-W]                                      |
| Included Accessory         | Wall mount wedge bracket - adds 5° more tilt        |

### **OPTIONS**

| Accessories | LRAPRE [-BL,-W] - Premium light rail adaptor |   |  |
|-------------|----------------------------------------------|---|--|
|             | LRABAS [-BL,-W] - Basic light rail adaptor   | ı |  |

Biamp strives to improve its products on a continual basis. Specifications are therefore subject to change without notice.

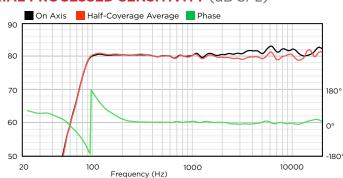


### **Commercial Loudspeakers**

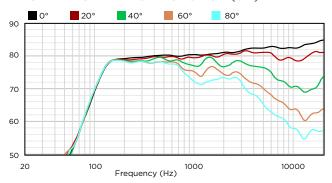
# **MODEL OVO5T**

## 5.25-INCH TWO-WAY LOUDSPEAKER

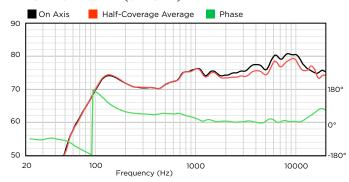
### **AXIAL PROCESSED SENSITIVITY (dB SPL)8**



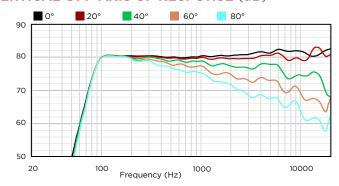
### HORIZONTAL OFF-AXIS RESPONSE (dB)9



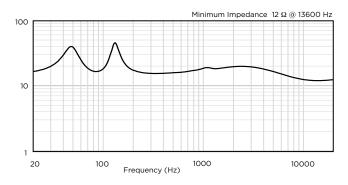
**AXIAL SENSITIVITY** (dB SPL)<sup>8</sup>



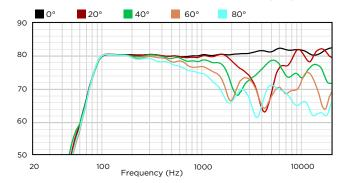
**VERTICAL OFF-AXIS UP RESPONSE (dB)**9



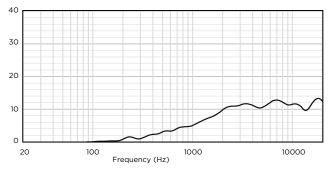
**IMPEDANCE**  $(\Omega)$ 



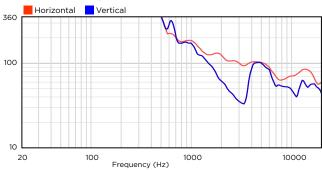
**VERTICAL OFF-AXIS DOWN RESPONSE (dB)**9



**DIRECTIVITY INDEX (dB)10** 



**BEAMWIDTH** (degrees)<sup>11</sup>



### **Commercial Loudspeakers**

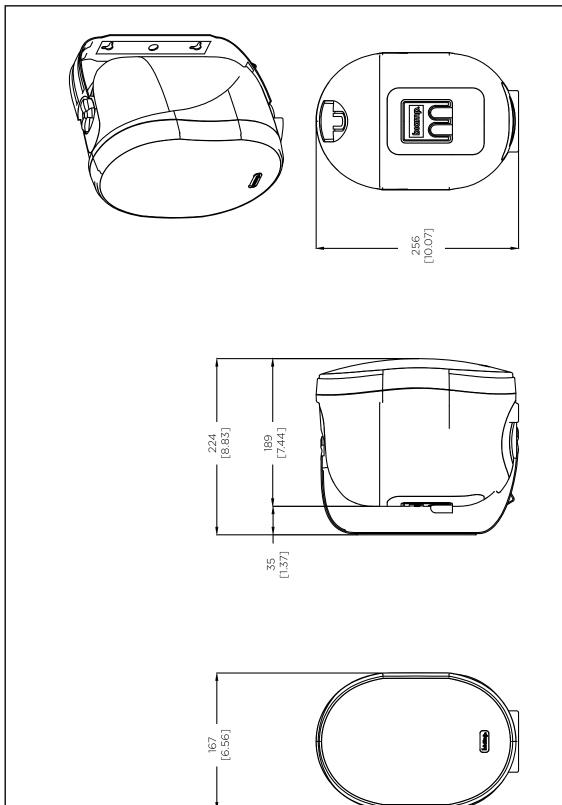
## **MODEL OVO5T**

5.25-INCH TWO-WAY **LOUDSPEAKER** 

color-matched woven fabric. Black (RAL 9011) or White (RAL 9003) finish, paintable Painted perforated steel backed with

Enclosure / Finish ABS plastic, Black (RAL 9011) or White (RAL 9003) finish, paintable

**Shipping Weight** 8.05 kg [17.75 lbs] shipped in pairs **Unit Weight** 3.08 kg [6.8 lbs]



**TECHNICAL DRAWING / DIMENSIONS / FINISH** 

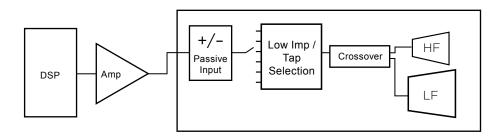
H x W x D (without bracket) 256 mm x 167 mm x 189 mm [10.07" x 6.56" x 7.44]

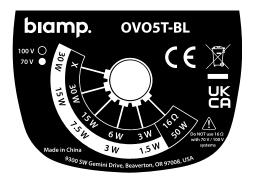
### **Commercial Loudspeakers**

# MODEL OVO5T

## 5.25-INCH TWO-WAY LOUDSPEAKER

### **CONNECTION DIAGRAMS**





Input panel

### **NOTES**

- 1. PERFORMANCE SPECIFICATIONS All measurements are performed using a time-windowed impulse response to eliminate reflections, approximating an anechoic environment, at a distance of at least 6 m. All acoustic specifications are rounded to the nearest whole number. An external DSP using settings provided by Biamp is required to achieve the specified performance; further performance gains can be realized using the FIR loudspeaker optimization presets available in Biamp's Community Amplified Loudspeaker Controllers (ALCs).
- OPERATING RANGE The frequency range over which the on-axis equalized/processed response remains within 10 dB of the rated sensitivity, in accordance with IEC 60268-5.
- 3. SENSITIVITY The broadband SPL of the loudspeaker when pink noise is applied (band limited to the loudspeaker's Operating Range) at an input voltage of 2.83 V, in accordance with IEC 60268-5. Also listed for a voltage that would produce 1 watt into the rated impedance. Measured in whole space with no external processing applied, except where indicated.
- 4. NOMINAL CONTINUOUS POWER HANDLING The maximum continuous nominal input voltage at the rated impedance that the system can withstand, without damage, for a period of 2 hours using an IEC 60268-1 defined spectrum with recommended signal processing and protection filters.

- 5. NOMINAL MAXIMUM SPL The SPL produced when an IEC 60268-1 signal is applied, at the maximum continuous nominal input voltage, to the equalized/ processed loudspeaker system. Referenced to a distance of 1 meter. The peak SPL represents the 2:1 (6 dB) crest factor of the IEC 60268-1 test signal.
- 6. RATED CONTINUOUS VOLTAGE The maximum continuous rated input voltage for the system that results in no more than a 3 dB change in the system's response during operation using an IEC 60268-1 defined spectrum with recommended signal processing and protection filters.
- 7. RATED MAXIMUM SPL The SPL produced when a typical program material signal is applied to the equalized/processed loudspeaker system, at a level which drives at least one subsection to its rated continuous voltage limit. Referenced to a distance of 1 meter. The peak SPL represents the 4:1 (12 dB) crest factor of the program signal.
- 8. AXIAL PROCESSED SENSITIVITY The variation in acoustic output level with frequency for a swept-sine measurement signal. The Processed measurement uses the recommended signal processing for the loudspeaker system. The other sensitivity measurements use no additional external processing. All data are referenced to 1 meter. The on-axis magnitude and phase responses, as well as the average magnitude response, calculated over one-half of the nominal coverage angles, are shown. The responses have 1/6 octave smoothing applied.

- 9. HORIZONTAL / VERTICAL OFF-AXIS RESPONSES
  - The loudspeaker's magnitude response at various offaxis angles using the recommended signal processing in the operating mode which utilizes the largest number of individually amplified pass bands. The responses have 1/3 octave smoothing applied.
- 10. DIRECTIVITY INDEX The ratio of the on-axis SPL to the mean SPL at the same distance for all points within the measurement sphere for each given frequency; expressed in dB. The response has 1/3 octave smoothing applied.
- 11. BEAMWIDTH The included angle between the -6 dB points in the polar response of the loudspeaker when driven in the operating mode which utilizes the largest number of individually amplified pass bands. The responses have 1/3 octave smoothing applied.

Data presented on this spec sheet represents a selection of the basic performance specifications for the model. These specifications are intended to allow the user to perform a fair, straightforward evaluation and comparison with other loudspeaker spec sheets. For a detailed analysis of this loudspeaker's performance, please download the GLL file and/or the CLF file from our website.

**CAUTION:** Installation of loudspeakers should only be performed by trained and qualified personnel. It is strongly recommended that a licensed and certified professional structural engineer approve the mounting design.

